For Health Hazard Applications

Job Name	Contractor
Job Location	Approval
Engineer	Contractor's P.O. No.
Approval	Representative

LEAD FREE*

Series LF8

Hose Connection Vacuum Breakers

Size: 3/4" hose thread

Series LF8 is a line of unique vacuum breakers specially made to permit the attachment of portable hoses to hose thread faucets. Designed to prevent the flow of contaminated water back into the potable water supply, these devices require no plumbing changes and screw directly onto sill cocks. The Series LF8 features Lead Free* construction to comply with Lead Free* installation requirements.

Series LF8 can be used on a wide variety of installations, such as service sinks, swimming pools, photo developing tanks, laundry tubs, wash racks, dairy barns, marinas and general outside gardening uses.

Features

- Copper silion alloy body (all models except 8P, which is plastic)
- · Stainless steel working parts for longevity
- Durable rubber diaphragm and disc for consistent positive seating

Models

LF8A - Furnished with exclusive "Non-Removable" feature and standardly equipped to allow sill cock to be drained.

NOTICE

Device should only be installed on approved sill cocks containing at least four full threads. Non-removable once installed.

LF8 - Similar to the 8A except it is furnished without the "Non-Removable" or draining feature. Secured with Allen head set screw.

LF8B - Furnished with break-away set screw to provide a tamper-resistant installation. Standardly equipped to allow sill cock to be drained.

LFNF8 - Especially made for wall and yard hydrants. Permits manual draining for freezing conditions.

8P - Furnished with exclusive patented "Non-Removable" feature. Standardly equipped to allow sill cock to be drained. Constructed of durable, corrosion-resistant, reinforced thermoplastic. Tamper-proof feature.

LF8AC, LF8C or LF8BC - Same as above but furnished with chrome finish.

LF8FR - With freeze relief feature.



LF8A Non-Removable Model





LFNF8Permits Manual Drain





Tamper-Proof Feature



NOTICE

Series LF8 is tested and certified under ANSI A112.1.3 (ASSE 1011), which precludes use under continuous pressure.

This valve should only be used in areas where spillage of water will not cause damage.

Inlet Connection: 3/4" standard female hose thread Outlet Connection: 3/4" standard male hose thread

Maximum Pressure: 125psi (8.6 bar)

Maximum Temperature: 180°F (82°C)

For backflow preventers for tub and shower hand spray sets,

request literature ES-S8.

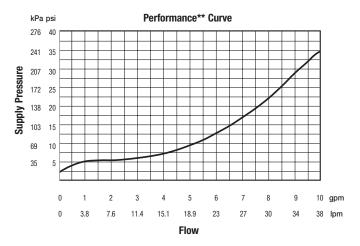
Specifications

A hose connection type anti-siphon vacuum breaker shall be installed where indicated on the plans to prevent the backsiphonage of contaminated water. Lead Free* hose connection vacuum breaker shall be constructed using Lead Free* materials. Lead Free vacuum breaker shall comply with state codes and standards, where applicable, requiring reduced lead content. This device is not to be used under continuous pressure or where there is a possibility that a backpressure condition may develop. This device shall meet the requirements of ANSI A112.1.3, ASSE Standard 1011. Vacuum breaker shall be a Watts Series LF8.

*The wetted surface of this product contacted by consumable water contains less than 0.25% of lead by weight.



Capacity



**Performance as established by an independent testing laboratory.

Approvals







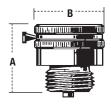


Series LF8, LF8A, LF8B, 8P, LF8FR and LFNF8 are listed by IAPMO.

NOTICE

Inquire with governing authorities for local installation requirements

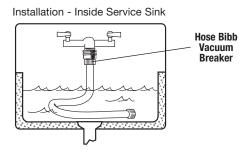
Dimensions - Weights

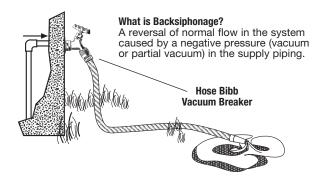


MODEL	SIZE	DIMENSIONS				WEIGHT	
		Α		В			
	In.	In.	mm	In.	mm	OZ.	gm.
LF8, LF8C, LF8B, LF8BC	3/4 HT	11/2	38	1%	35	4.0	113.4
LF8A, LF8AC	3/4 HT	11/2	38	11/2	38	4.0	113.4
LFNF8	3/4 HT	2	51	11/2	38	5.3	151.2
8P	3/4 HT	13/4	38	1%	35	1.5	42.5
LF8FR	3/4 HT	13/4	38	13/4	38	7.0	200.0

Installations

For Inside or Outside Use





Drainage Features to Prevent Freezing

Models LF8A, LF8B, LF8FR and 8P hose connection vacuum breakers are constructed to allow sill cocks to be drained. Simply remove hose coupling and lightly pull knurled tip of stem at outlet of valve to allow drainage of collected water.

NOTICE

Do not use Models LF8, LF8A, LF8B, 8P, LF8FR Hose Bibb Vacuum Breakers on frost-free hydrants. Specify Model LFNF8.

Do not use where discharge of water is objectionable.



NOTICE

The information contained herein is not intended to replace the full product installation and safety information available or the experience of a trained product installer. You are required to thoroughly read all installation instructions and product safety information before beginning the installation of this product.

