spirax sarco

TI-P017-02

ST Issue 9

AE36 and AE36A **Automatic Air Eliminators/ Air Vents for Liquid Systems**

Description

The AE36 range of automatic air eliminators / air vents is designed for use on hot and cold water installations. The body and cap are of austenitic stainless steel type 316L. It is available as a standard air vent designated AE36, with check valve the designation becomes AE36A.

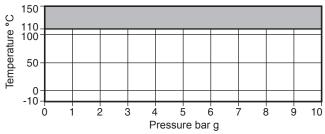
This product fully complies with the requirements of the European Pressure Equipment Directive 97/23/EC.

This product is avaliable with Manufacturers' Typical Test Report. Note: All certification/inspection requiements must be stated at the time of order placement.

Sizes and pipe connections

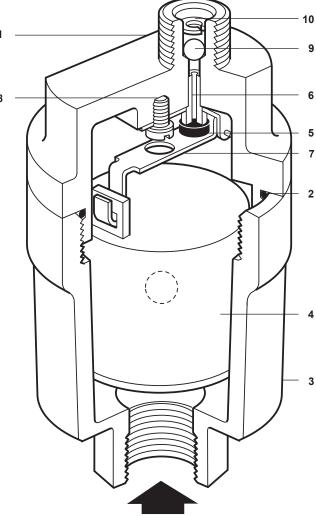
Inlet	½" female	BSP or NPT
Outlet	1/4" male	BSP or NPT

Pressure/temperature limits



The product should not be used in this region as damage to the internals may occur.

Body	design conditions	PN10	
PMA	Maximum allowable pressure	10 bar g @ 150°C	
TMA	Maximum allowable temperature	150°C @ 10 bar g	
Minim	um allowable temperature	-10°C	
РМО	Maximum operating pressure	10 bar g @ 110°C	
TMO	Maximum operating temperature	110°C @ 10 bar g	
Minimum operating temperature -10			
ΔPMX	Maximum differential pressure	8 bar g	
Designed for a maximum cold hydraulic test pressure of 15 bar g			
Minimum specific gravity of liquid 0.			

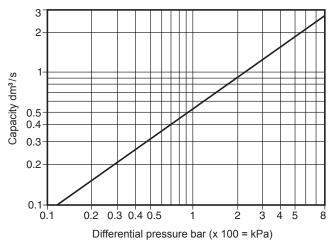


Materials

No.	Description	Material	
1	Сар	Austenitic stainles steel type 316L	ss ASTM A351 CF3M
2	Cap 'O' ring	Green Viton 75	
3	Body	Austenitic stainles steel type 316L	SS ASTM A351 CF3M
4	Float	Acetal co hostafo	rm/stainless steel
5	Valve head	EPDM	
6	Valve seat	Stainless steel	BS 970 431 S29
7	Bracket/lever assembly	Stainless steel	BS 1449 304 S11
8	Screw	Stainless steel	BS 4183 18/8
9	Check valve ball (AE36A only)	Stainless steel	AISI 440 B
10	Circlip	Stainless steel	BS 970 302 S25
			,,,,,,,,,,,,,,,,,,,,,,,,,,,,,,,,,,,,,,,

Free discharge capacity

For air at 16°C



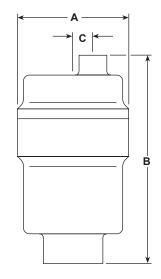
If the temperature of the air differs from 16°C, the discharge capacity from the graph can be corrected by miltiplying it by the following equation: 289

273 + T (T is the actual temperature in °C)

It may be assumed that the temperature of the air is equal to the temperature of the water.

Dimensions/weight (approximate) in mm and kg

Version	Α	В	С	Weight
AE36	56	105	10	0.7
AE36A	56	105	10	0.7



Safety information, installation and maintenance

For full details see the Installation and Maintenance Instructions (IM-P017-03) supplied with the product.

Installation note:

The automatic air eliminator/air vent should be installed vertically with the inlet at the bottom. We recommend piping the discharge from the air eliminator/air vent to a suitable drain point.

How to order Example: 1 off Spirax Sarco 1/2" AE36A automatic air eliminator/air vent with check valve having screwed BSP connections.

Spare partsThe spare parts available are shown in solid outline. Parts drawn in broken line are not supplied as spares.

Available spares

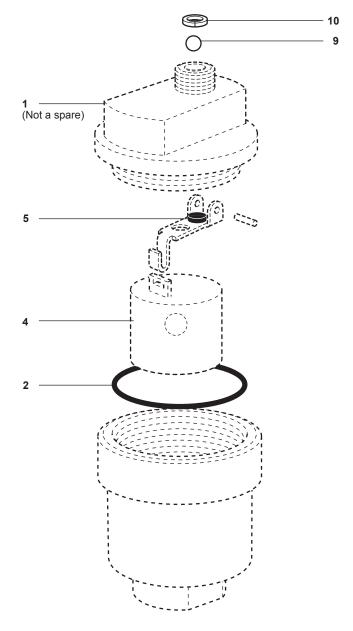
Maintenance kit comprising: 2, 4, 5, 9, 10 Valve cone, float, cap 'O' ring, check valve ball and check valve circlip

If you have earlier versions of the AE36 designated AE36CV which operate over the range 3 - 8 bar then the spares set for the AE36A can not be used. The earlier spares set should be used.

How to order spares

Always order spares by using the description given in the column headed 'Available spares' and state the size and type of automatic air eliminator/air vent.

Example: 1 - Maintenance kit for a Spirax Sarco ½" AE36A automatic air eliminator / air vent with check valve.



Recommended tightening torques

Item		or mm		N m
1	30			10 - 12
8	Cheesehead		M4 x 6	2.5 - 2.8