TI-P017-07 ST Issue 14



AE30, AE30A, AE30B and AE30C Automatic Air Eliminators/ Air and Gas Vents for Liquid Systems

Description

The AE30 range of automatic air eliminators/air and gas vents are designed for use on liquid installations. The body and the cap are made from a special brass alloy, which is dezincification resistant (DZR).

Available options

AE30	Air eliminator/air vent	
AE30A	Air eliminator/air vent with check valve	
AE30B	Air eliminator/air vent with lockshield	
AE30C	E30C Air eliminator/air vent with check valve and lockshield	

The fitted lockshield valve (versions AE30B and AE30C) has a unique 3 way locking system enabling the valve to be either locked open, locked closed or be used as conventional ball valve. You will need to use a standard socket set (not included with the product) to operate the valve.

Standards

This product fully complies with the requirements of the European Pressure Equipment Directive.

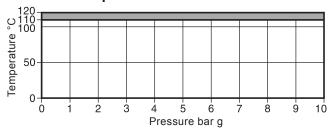
Certification

This product is available with a manufacturer's Typical Test Report. **Note:** All certification/inspection requirements must be stated at the time of order placement.

Sizes and pipe connections

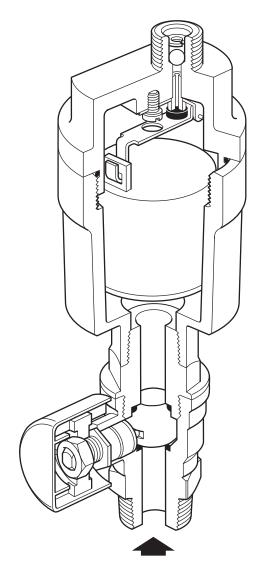
AE30, AE30A: Inlet ½" female, outlet ¼" male both BSP or NPT. AE30B, AE30C: Inlet ½" male, outlet ¼" male both BSP.

Pressure/temperature limits

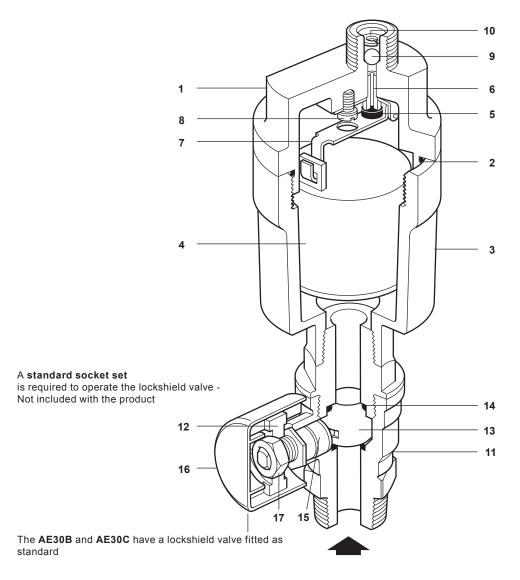


The product **should not** be used in this region as damage to the internals may occur.

Body c	lesign conditions			PN	10
PMA	Maximum allowable pressure	10 bar g	@ 1	20 '	°C
TMA	Maximum allowable temperature	120 °C (@ 10	bar	r g
Minimu	um allowable temperature			-10 °	°C
РМО	Maximum operating pressure	10 bar g	g @ 1	110 °	°C
ТМО	Maximum operating temperature (at all	pressures)	1	110 '	°C
ΔΡΜΧ	Maximum differential pressure	8 bar g	g @ 1	110 '	°C
Minimu	um operating temperature			0 '	°C
Design	ed for a maximum cold hydraulic test	pressure of	15	bar	g
Minimu	um specific gravity of liquid			0.92	26



EXPERTISE

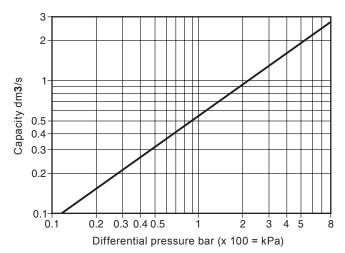


Materials

No.	Part	Material		
1	Сар	DZR brass alloy		BS 2872 CZ 132
2	Cap 'O' ring	Green Viton 75		
3	Body	DZR brass alloy		BS 2872 CZ 132
4	Float	Acetal co hostaform/s	tainless steel	
5	Valve cone	EPDM or Green Viton	(IRHD 50-55)	
6	Valve seat		Stainless steel	BS 970 431 S29
7	Bracket/lever assembly		Stainless steel	BS 1449 304 S11
8	Screw		Stainless steel	BS 4183 18/8
9	Check valve ball	(AE30A and C)	Stainless steel	AISI 440 B
10	Circlip	(AE30A and C)	Stainless steel	BS 970 302 S25
11	Lockshield valve body	(AE30B and C)	DZR brass alloy	EN 12165 CW 602N
12	Lockshield valve		Hard Cr. DZR alloy	EN 12165 CW 602N
13	Ball	(AE30B and C)	Hard Cr. DZR alloy	EN 12165 CW 602N
14	Seal	(AE30B and C)	Virgin PTFE	
15	Stem seal	(AE30B and C)	Virgin PTFE	
16	Cover	(AE30B and C)	Polypropylene	
17	Hex-nut	(AE30B and C)	Zinc plated steel	

Free discharge capacity

For air at 16 °C

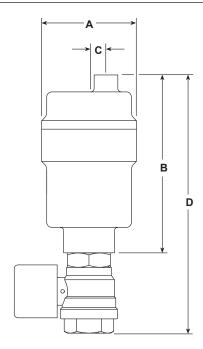


If the temperature of the air differs from 16 °C, the discharge capacity from the graph can be corrected by multiplying it by the following equation:

It may be assumed that the temperature of the air is equal to the temperature of the water.

Dimensions/weight (approximate) in mm and kg

Version	Α	В	С	D	Weight
AE30, AE30A	56	105	10	-	0.7
AE30B, AE30C	56	105	10	155	0.9



Safety information, installation and maintenance

For full details see the Installation and Maintenance Instructions (IM-P017-08) supplied with the product.

Installation note:

The automatic air eliminator/air vent should be installed vertically with the inlet at the bottom. We recommend piping the discharge from the air eliminator/air vent to a suitable drainpoint.

How to order

Example: 1 off Spirax Sarco 1/2" AE30C automatic air eliminator with check valve and lockshield valve screwed BSP.

Spare parts

The spare parts available are shown in solid outline. Parts drawn in a grey line are not supplied as spares.

Available spares

Maintenance kit comprising: 2, 4, 5, 9, 10

Valve cone, float, cap 'O' ring, check valve ball and check valve circlip

Important note

If you have earlier versions of the AE30 designated AE30 and AE30CV which operate over the range 0 - 30 bar then the spares set for the AE30, A, B and C can be used (but this will not convert it to operate over the range 0 - 8 bar).

However if you have the AE30H and AE30HCV which operate over the range 3 - 8 bar then the earlier spares set should be used.

How to order spares

Always order spares by using the description given in the column headed 'Available spares' and state the size and type of automatic air eliminator/air vent.

Example: 1 - Maintenance kit for a Spirax Sarco 1/2" AE30A automatic air eliminator with check valve.

